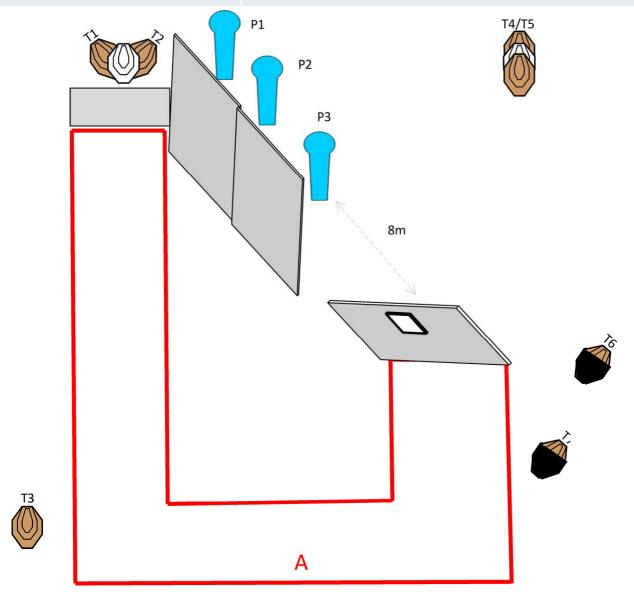




Stage - 1	Course designer: Tiago Gonçalves
Targets:	7 IPSC Targets, 3 IPSC MINI Poppers
Number of Rounds to be Scored	17
Handgun Ready Condition:	Holstered with Chamber and Magwell empty
Start Position:	Heels touching mark A, as demonstrated.
Time Starts:	Audible
Procedure:	Upon signal, engage targets.



Notas: T1 e T2 45º





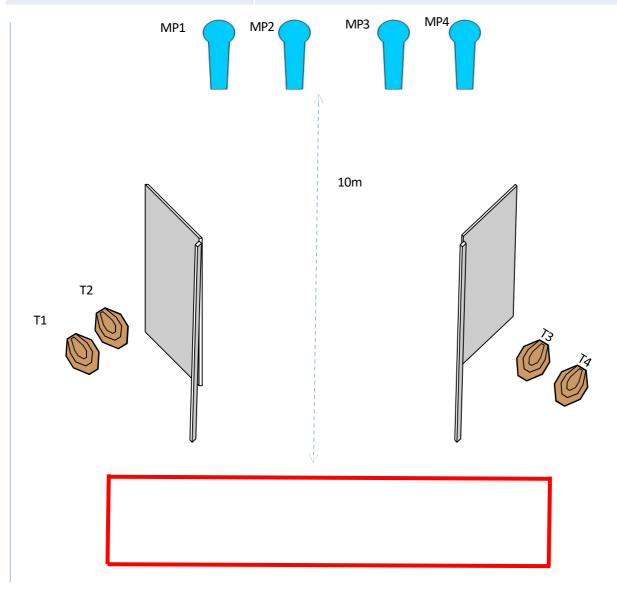
Y	
Stage – 2	Course designer: Tiago Gonçalves
Targets:	10 IPSC Targets, 1 IPSC Popper
Number of Rounds to be Scored	21
Handgun Ready Condition:	
Start Position:	Heels touching mark A, as demonstrated.
Time Starts:	Audible
Procedure:	Upon signal, engage targets. P1 activates T3 that stays visible at rest.
Т3	P1 T4 T5
	10m
T2 A	

Notas:			





Stage - 3	Course designer: Tiago Gonçalves
Targets:	4 IPSC Mini Targets, 4 IPSC Mini Poppers
Number of Rounds to be Scored	12
Handgun Ready Condition:	
Start Position:	Anywhere into designated area.
Time Starts:	Audible
Procedure:	Upon signal, engage targets. Strong Hand Only

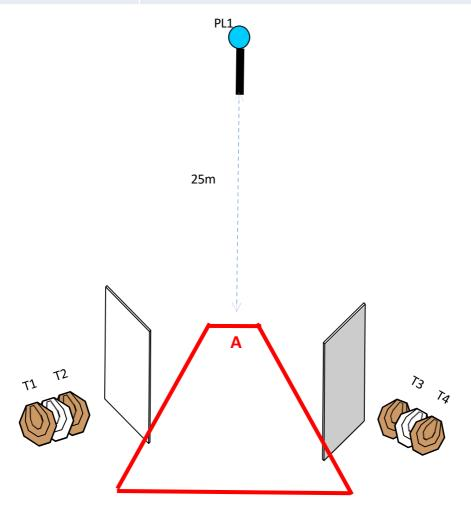


Notas:			





Stage - 4	Course designer: Tiago Gonçalves
Targets:	4 IPSC Targets, 1 IPSC Metal Plate
Number of Rounds to be Scored	9
Handgun Ready Condition:	
Start Position:	Toes touching the mark A, as demonstrated
Time Starts:	Audible
Procedure:	Upon signal, engage targets.

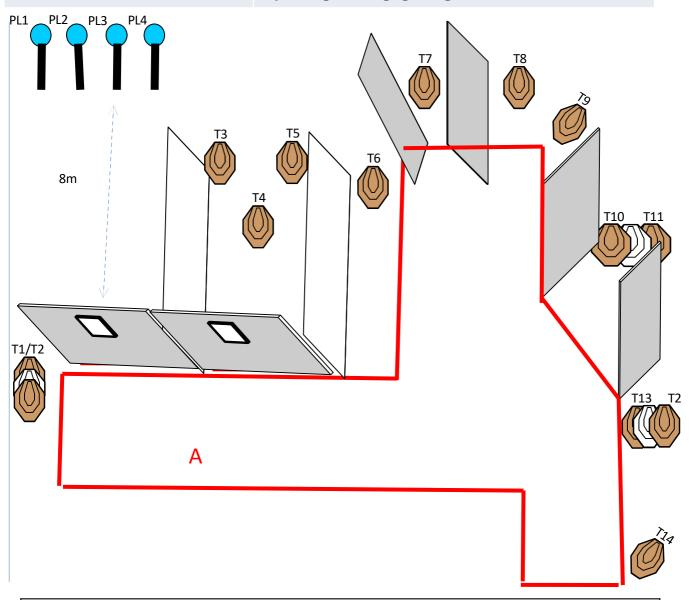


Notas:Distancia ao prato mínimo 25metros





Stage - 5	Course designer: Tiago Gonçalves
Targets:	14 IPSC Targets, 4 IPSC Metal Plates
Number of Rounds to be Scored	32
Handgun Ready Condition:	
Start Position:	Heels touching mark A, as demonstrated.
Time Starts:	Audible
Procedure:	Upon signal, engage targets.

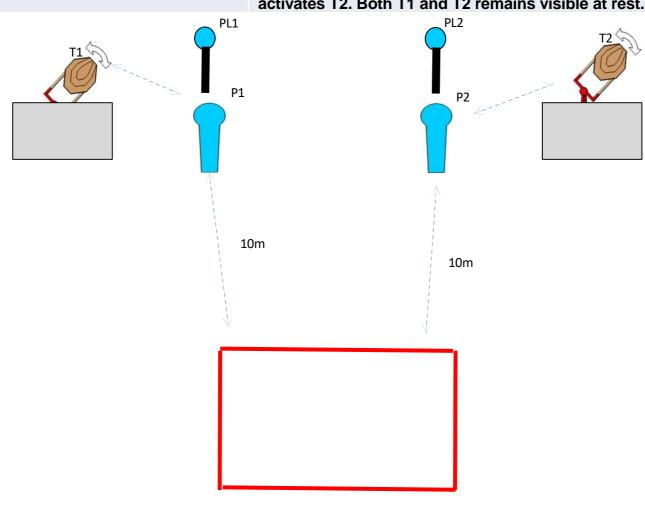


Notas:	





Stage -6	Course designer: Tiago Gonçalves
Targets:	2 IPSC Targets, 2 IPSC Metal Plates, 2 IPSC Poppers
Number of Rounds to be Scored	8
Handgun Ready Condition:	
Start Position:	Anywhere into designated area.
Time Starts:	Audible
Procedure:	Upon signal, engage targets. P1 actives T1, and P2 activates T2. Both T1 and T2 remains visible at rest.

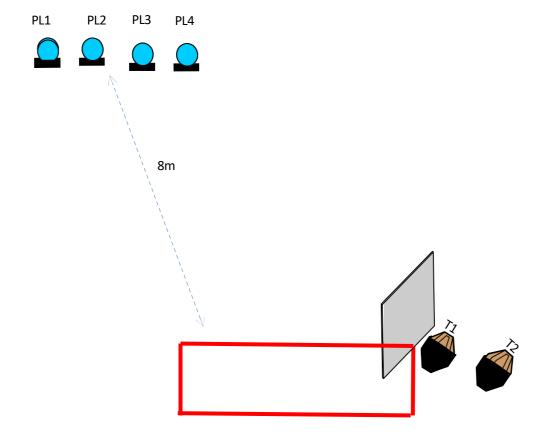


Notas:Os poppers em pé devem esconder os pratos		





Stage – 7	Course designer: Tiago Gonçalves
Targets:	2 IPSC Targets, 4 IPSC Metal Plates
Number of Rounds to be Scored	8
Handgun Ready Condition:	Holstered with Chamber and Magwell empty
Start Position:	Anywhere into designated area.
Time Starts:	Audible
Procedure:	Upon signal, engage targets.

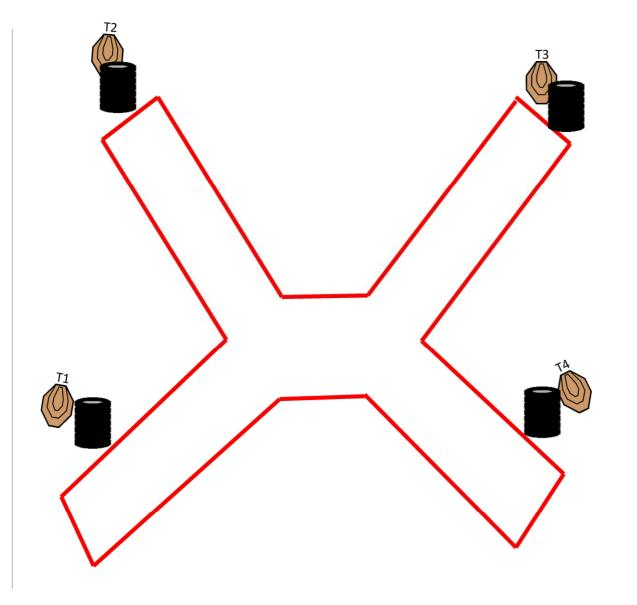


Notas:





Stage -8	Course designer: Tiago Gonçalves
Targets:	4 IPSC Mini Targets
Number of Rounds to be Scored	8
Handgun Ready Condition:	Holstered with Chamber and Magwell empty
Start Position:	Anywhere into designated area.
Time Starts:	Audible
Procedure:	Upon signal, engage targets.

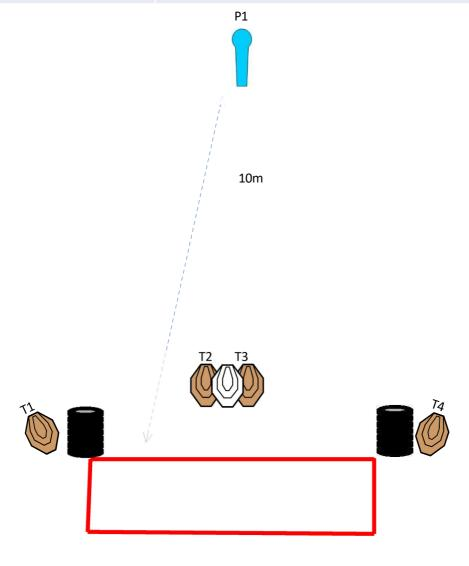


Notas:			





Stage -9	Course designer: Tiago Gonçalves
Targets:	4 IPSC Targets, 1 IPSC Mini Popper
Number of Rounds to be Scored	9
Handgun Ready Condition:	
Start Position:	Anywhere into designated area.
Time Starts:	Audible
Procedure:	Upon signal, engage targets.



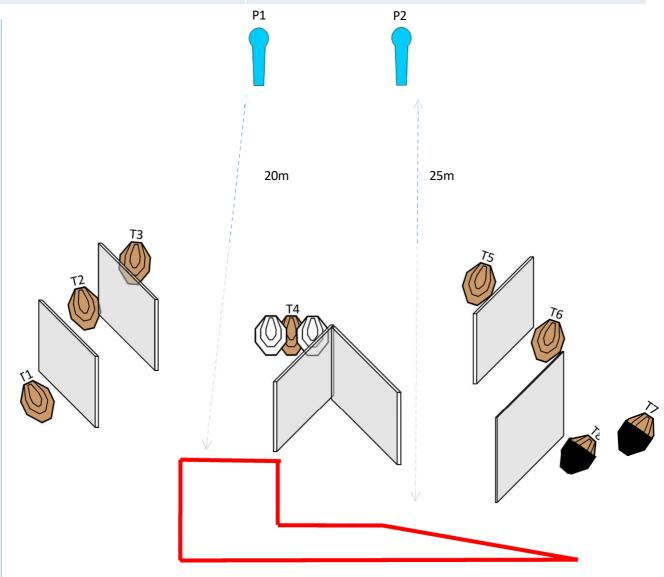
Notas

T2 e T3 estão a 45º P1 esta a 10metros





Stage - 10	Course designer: Tiago Gonçalves
Targets:	8 IPSC Targets, 2 IPSC Poppers
Number of Rounds to be Scored	18
Handgun Ready Condition:	
Start Position:	Anywhere into designated area.
Time Starts:	Audible
Procedure:	Upon signal, engage targets.



Notas:Os poppers devem estar a 20 metros

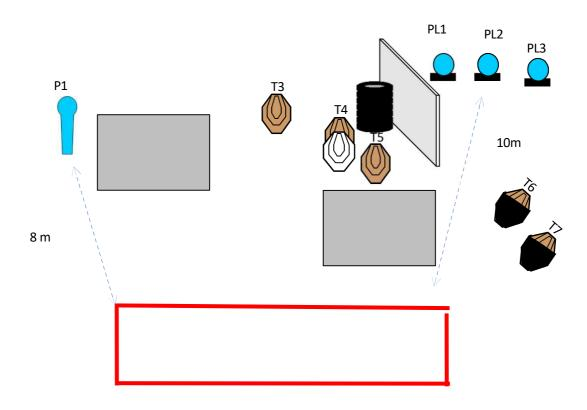




Stage - 11	Course designer: Tiago Gonçalves
Targets:	7 IPSC Targets, 3 IPSC Metal Plates, 1 IPSC Popper
Number of Rounds to be Scored	18
Handgun Ready Condition:	
Start Position:	Anywhere into designated area.
Time Starts:	Audible
Procedure:	Upon signal, engage targets.







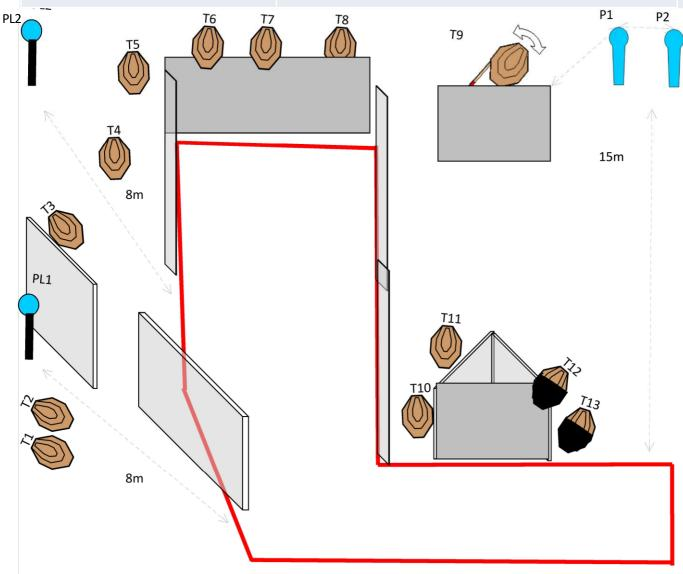
Notas

T1 e T2 devem estar mínimo 20 metros





Stage - 12	Course designer: Tiago Gonçalves
Targets:	13 IPSC Targets, 2 IPSC Metal Plates, 2 IPSC Poppers
Number of Rounds to be Scored	30
Handgun Ready Condition:	
Start Position:	Anywhere into designated area.
Time Starts:	Audible
Procedure:	Upon signal, engage targets. P1 or P2 activates T9. which remains visible at rest.



Notas:			